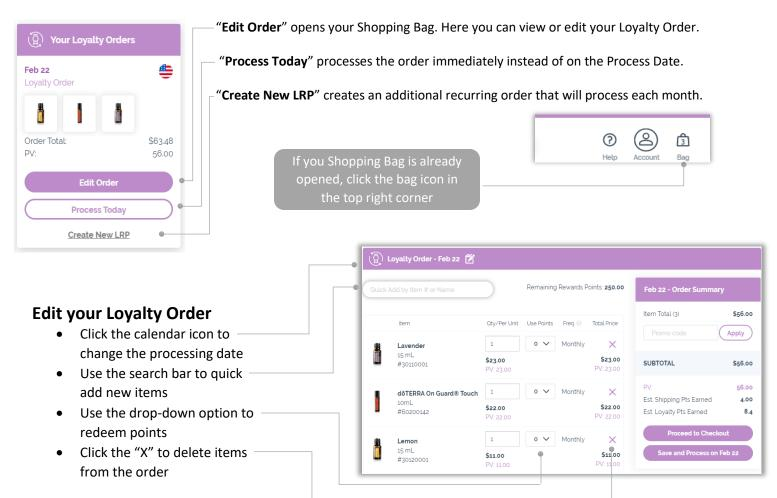
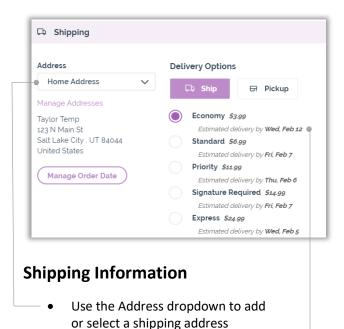


EDITING YOUR LOYALTY ORDER

The Loyalty Rewards Program (LRP) is a recurring monthly order. Use this step-by-step guide to edit your Loyalty Order

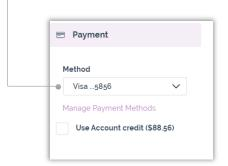




Select a shipping method

Payment Information

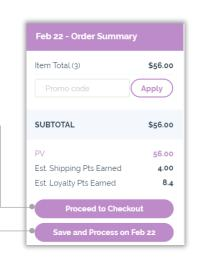
 Use the Method dropdown to add or select a credit card



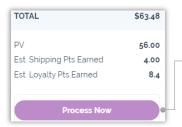
Account credit or points cannot be a saved payment on the Loyalty Order, if selected you will need to proceed to checkout.

Review and Process Your Order

- "Proceed to Checkout" will process your order today instead of the scheduled processing date.
- "Save and Process" will save your order to process on the scheduled processing date.



Proceed to Checkout



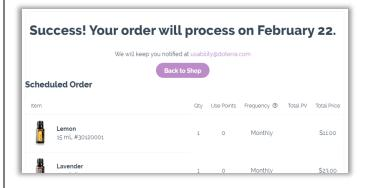
• On the next page, select "Process Now" to complete the order.

 You will be directed to a confirmation page after the order processes.



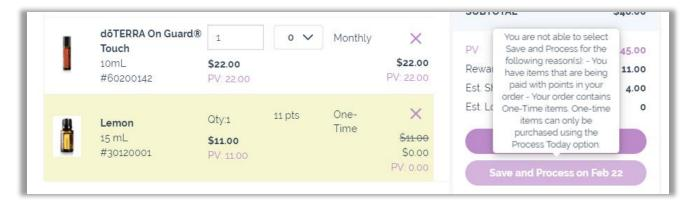
Save and Process

 Be sure your changes were saved or the items will default to your previous month's order.



LRP Troubleshooting

• If you are unable to select "Save and Process," remove any one-time items or points from the order **OR** select "Proceed to Checkout."



If you have further questions or concerns, see our Help Center or contact Member Services.